
lnky #1		
1 -	3 ×	
	5 +	
3 ×		
	©	2013 KrazyDad.com

lnky #2		
6 ×		3 ×
	7 +	
		© 2013 KrazyDad.com



Fill in the blank squares so that each row and each column contain all of the digits 1 thru 3.

The heavy lines indicate areas (called cages) that contain groups of numbers that can be combined (in any order) to produce the result shown in the cage, with the indicated math operation. For example, 12x means you can multiply the values together to produce 12.




1 - 7 + 6 × 1 -

lnky #6		
3 ×		1 -
6 ×	6+	
		2013 KrazvDad com

© 2013 KrazyDad.com

1 - 2 × 1 - 0 0 2013 KrazyDad.com



Fill in the blank squares so that each row and each column contain all of the digits 1 thru 3.

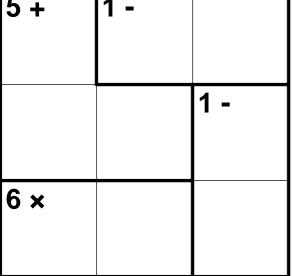
The heavy lines indicate areas (called cages) that contain groups of numbers that can be combined (in any order) to produce the result shown in the cage, with the indicated math operation. For example, 12x means you can multiply the values together to produce 12.



lnky #9		
1 -		6 ×
3 ×	6 +	
	©	2013 KrazyDad.com

IIIKY #10		
8 +		1 -
1 -		
	3 ×	
	©	2013 KrazyDad.com

Inky #11 5 + 1 -



Inky #12

3 ×		1 -
6 ×	6 +	
		2013 KrazyDad.com

Fill in the blank squares so that each row and each column contain all of the digits 1 thru 3.

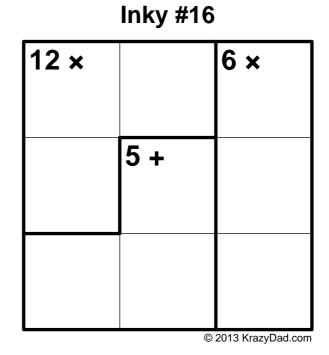
© 2013 KrazyDad.com

The heavy lines indicate areas (called cages) that contain groups of numbers that can be combined (in any order) to produce the result shown in the cage, with the indicated math operation. For example, 12x means you can multiply the values together to produce 12.



1 - 8 + © 2013 KrazyDad.com

IIIKY #14		
3 ×		1 -
1 -	18 ×	
	©	2013 KrazyDad.com



Fill in the blank squares so that each row and each column contain all of the digits 1 thru 3.

The heavy lines indicate areas (called cages) that contain groups of numbers that can be combined (in any order) to produce the result shown in the cage, with the indicated math operation. For example, 12x means you can multiply the values together to produce 12.

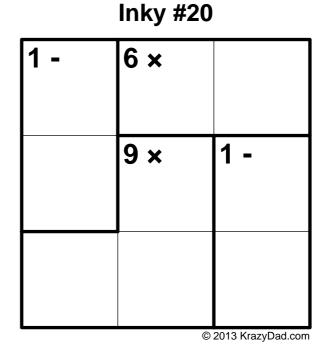


6 × 5 + 9 × © 2013 KrazyDad.com

IIIKy #10		
1 -	3 ×	
	18 ×	1 -
	©	2013 KrazyDad.com

1 - 6 ×

1 - 0 © 2013 KrazyDad.com



Fill in the blank squares so that each row and each column contain all of the digits 1 thru 3.

The heavy lines indicate areas (called cages) that contain groups of numbers that can be combined (in any order) to produce the result shown in the cage, with the indicated math operation. For example, 12x means you can multiply the values together to produce 12.



1 - 3 × 12 × 3 ×

111Ky #22		
6 ×	12 ×	
		_
		5 +
		© 2013 KrazyDad.com

1 - 3 ×
7 +

© 2013 KrazyDad.com

8 + 1 - 3 ×
1 - © 2013 KrazyDad.com

Fill in the blank squares so that each row and each column contain all of the digits 1 thru 3.

The heavy lines indicate areas (called cages) that contain groups of numbers that can be combined (in any order) to produce the result shown in the cage, with the indicated math operation. For example, 12x means you can multiply the values together to produce 12.



Answers 1 to 9

Easy 3x3 Inkies by Krazydad, Volume 1, Book 53

IIIIN # I

2	1	3
3	2	1
1	3	2

2	1	3
3	2	1
1	3	2

3	1	2
1	2	3
2	3	1

Inky #4

3	2	1
1	3	2
2	1	3

1	2	3
2	3	1
3	1	2

1	3	2
3	2	1
2	1	3

Inky #7

1	2	3
3	1	2
2	3	1

Inky #8

1	3	2
2	1	3
3	2	1

Inky #9

2	1	3
1	3	2
3	2	1

Answers 10 to 18

Easy 3x3 Inkies by Krazydad, Volume 1, Book 53

IIIIN π I \circ	Inky	/ #1	10
-----------------------	------	------	----

3	2	1
1	3	2
2	1	3

Inky #11

1	2	3
3	1	2
2	3	1

Inky #12

1	3	2
3	2	1
2	1	3

Inky #13

3	1	2
2	3	1
1	2	3

Inkv #14

3	1	2
2	3	1
1	2	3

Inky #15

1	3	2
2	1	3
3	2	1

Inky #16

3	2	1
2	1	3
1	3	2

Inkv #17

3	1	2
2	3	1
1	2	3

Inky #18

2	1	3
1	3	2
3	2	1

Answers 19 to 24

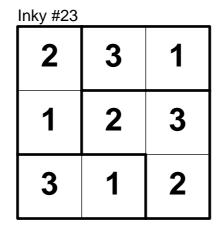
Easy 3x3 Inkies by Krazydad, Volume 1, Book 53

Inky #19		
1	3	2
2	1	3
3	2	1

Inky #20		
1	2	3
2	3	1
3	1	2

1nky #21 2	3	1
1	2	3
3	1	2

Inky #22		
1	3	2
3	2	1
2	1	3



3	1	2
2	3	1
1	2	3