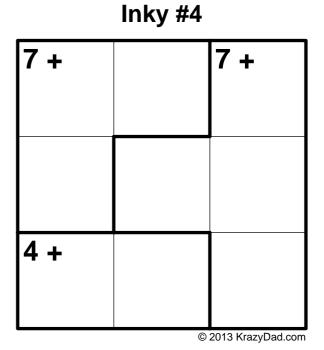
lnky #1		
7 +	8 +	
1 -		
	©	2013 KrazyDad.com

inky #2		
7 +		4 +
7 +		
© 2013 KrazyDad.com		

Inky #2

8 + 1 - 7 + © 2013 KrazyDad.com



Fill in the blank squares so that each row and each column contain all of the digits 1 thru 3.

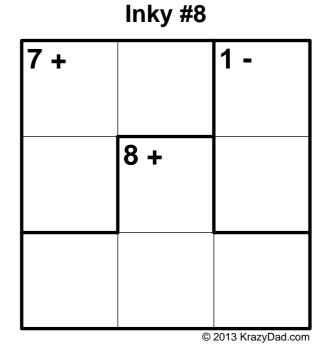
The heavy lines surround areas (called cages) that contain groups of numbers that can be combined (in any order) to produce the result shown in the clue, either using addition (+) or subtraction (-) as shown in the clue. For example, 12+ means you can add the values together to produce 12.



1 - 7 + 8 + © 2013 KrazyDad.com

Inky #6		
8 +		
1 -		5 +
	©	2013 KrazyDad.com

5 + 9 + 4 + © 2013 KrazyDad.com



Fill in the blank squares so that each row and each column contain all of the digits 1 thru 3.

The heavy lines surround areas (called cages) that contain groups of numbers that can be combined (in any order) to produce the result shown in the clue, either using addition (+) or subtraction (-) as shown in the clue. For example, 12+ means you can add the values together to produce 12.



iliky #10		
8 +		1 -
	5 +	
© 2013 KrazyDad.com		

Inky #10

1 - 4 + 7 + © 2013 KrazyDad.com

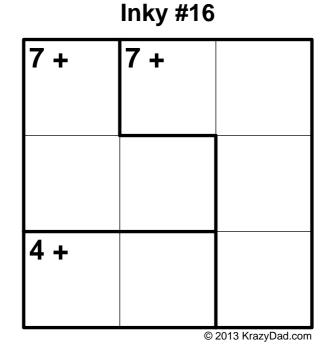
Fill in the blank squares so that each row and each column contain all of the digits 1 thru 3.

The heavy lines surround areas (called cages) that contain groups of numbers that can be combined (in any order) to produce the result shown in the clue, either using addition (+) or subtraction (-) as shown in the clue. For example, 12+ means you can add the values together to produce 12.



8 + 6 + 4 + © 2013 KrazyDad.com

Inky #14		
4 +	7 +	
	7 +	
	©	2013 KrazyDad.com



Fill in the blank squares so that each row and each column contain all of the digits 1 thru 3.

The heavy lines surround areas (called cages) that contain groups of numbers that can be combined (in any order) to produce the result shown in the clue, either using addition (+) or subtraction (-) as shown in the clue. For example, 12+ means you can add the values together to produce 12.



1 - 8 + © 2013 KrazyDad.com

Inky #18		
4 +		1 -
1 -	4 +	
	©	2013 KrazyDad.com

5 + 4 + 4 + 1 - © 2013 KrazyDad.com

9 +

© 2013 KrazyDad.com

Fill in the blank squares so that each row and each column contain all of the digits 1 thru 3.

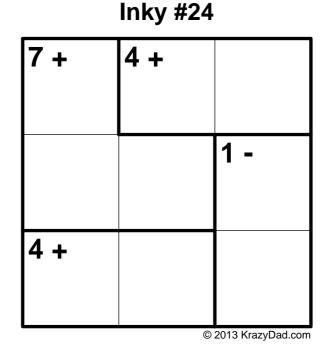
The heavy lines surround areas (called cages) that contain groups of numbers that can be combined (in any order) to produce the result shown in the clue, either using addition (+) or subtraction (-) as shown in the clue. For example, 12+ means you can add the values together to produce 12.



IIIKy #22		
7 +		4 +
	7 +	
	<u> </u> ©	2013 KrazyDad.com

Inky #22

1 - 8 + © 2013 KrazyDad.com



Fill in the blank squares so that each row and each column contain all of the digits 1 thru 3.

The heavy lines surround areas (called cages) that contain groups of numbers that can be combined (in any order) to produce the result shown in the clue, either using addition (+) or subtraction (-) as shown in the clue. For example, 12+ means you can add the values together to produce 12.



Answers 1 to 9

Beginner 3x3 Inkies by Krazydad, Volume 2, Book 90

2	1
3	2

Inky #2		
2	3	1
1	2	3
3	1	2

3	1	2
2	3	1
1	2	3

3	2	1
2	1	3
1	3	2

2 Inky #5	3	1
1	2	3
3	1	2

Inky #6		
1	3	2
3	2	1
2	1	3

Inky #7		
1	2	3
2	3	1
3	1	2

1 1	3	2
3	2	1
2	1	3

2	3	1
1	2	3
3	1	2

Answers 10 to 18

Beginner 3x3 Inkies by Krazydad, Volume 2, Book 90

Inky #10

1	2	3
3	1	2
2	3	1

Inky #11

1	3	2
2	1	3
3	2	1

Inky #12

2	1	3
3	2	1
1	3	2

Inky #13

2	3	1
3	1	2
1	2	3

Inkv #14

1	2	3
3	1	2
2	3	1

Inky #15

2	3	1
1	2	3
3	1	2

Inky #16

2	1	3
3	2	1
1	3	2

Inkv #17

3	1	2
1	2	3
2	3	1

Inky #18

1	3	2
2	1	3
3	2	1

Answers 19 to 24

Beginner 3x3 Inkies by Krazydad, Volume 2, Book 90

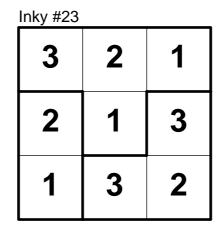
Inky #19		
2	1	3
3	2	1

2

Inky #20		
1	2	3
2	3	1
3	1	2

Inky #21		
2	3	1
3	1	2
1	2	3

Inky #22		
3	2	1
2	1	3
1	3	2



1nky #24 2	1	3
3	2	1
1	3	2