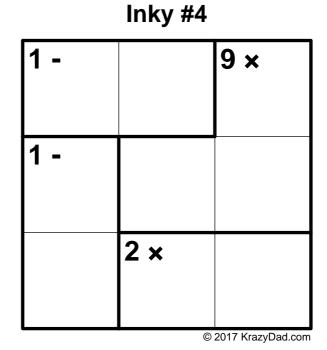
Inkv #2

Inky #1 3 × 6 × 1 - 4 +

IIIKy #Z		
1 -	4 +	
	18 ×	
	©	2017 KrazyDad.com

1 - 1 - 6 × © 2017 KrazyDad.com



Fill in the blank squares so that each row and each column contain all of the digits 1 thru 3.

The heavy lines indicate areas (called cages) that contain groups of numbers that can be combined (in any order) to produce the result shown in the cage, with the indicated math operation. For example, 12x means you can multiply the values together to produce 12.




Inkv #6

lnky #5		
2 ×	1 -	
	3 ×	
1 -		
	©	2017 KrazyDad.com

niky #0		
1 -	3 ×	
	7 +	
3 ×		
	©	2017 KrazyDad.com

1 - 3 ×
3 × 5 +



Fill in the blank squares so that each row and each column contain all of the digits 1 thru 3.

The heavy lines indicate areas (called cages) that contain groups of numbers that can be combined (in any order) to produce the result shown in the cage, with the indicated math operation. For example, 12x means you can multiply the values together to produce 12.



Inky #10

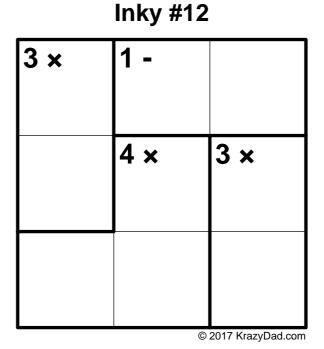
lnky #9		
1 -	1 -	
	3 ×	
6 ×		
	©	2017 KrazyDad.com

IIIKY #10		
1 -	3 ×	
	2 ×	1 -
	©	2017 KrazyDad.com

1 - 3 ×

12 ×

3 ×



Fill in the blank squares so that each row and each column contain all of the digits 1 thru 3.

The heavy lines indicate areas (called cages) that contain groups of numbers that can be combined (in any order) to produce the result shown in the cage, with the indicated math operation. For example, 12x means you can multiply the values together to produce 12.

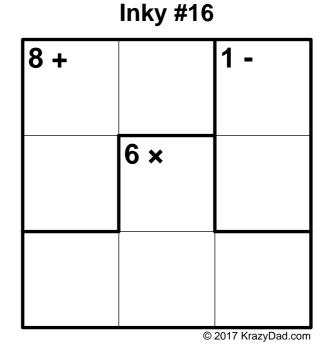


Inky #14

Inky #13 6 + 3 × 2 × 1 - © 2017 KrazyDad.com

111Ky #14		
3 ×	1 -	
	12 ×	3 ×
	©	2017 KrazyDad.com

1 - Inky #15 4 × 3 × 1 - © 2017 KrazyDad.com



Fill in the blank squares so that each row and each column contain all of the digits 1 thru 3.

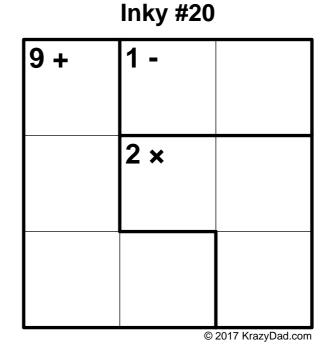
The heavy lines indicate areas (called cages) that contain groups of numbers that can be combined (in any order) to produce the result shown in the cage, with the indicated math operation. For example, 12x means you can multiply the values together to produce 12.



1 - 3 × 3 × 4 × © 2017 KrazyDad.com

Inky #18		
6 ×	1 -	
	3 ×	1 -
		© 2017 KrazyDad.com

1 - 6 × 3 × 6 +



Fill in the blank squares so that each row and each column contain all of the digits 1 thru 3.

The heavy lines indicate areas (called cages) that contain groups of numbers that can be combined (in any order) to produce the result shown in the cage, with the indicated math operation. For example, 12x means you can multiply the values together to produce 12.



Inky #22

1 - 3 × 8 + 1 - 0 0 2017 KrazyDad.com

IIIKY #ZZ		
8 +	1 -	
		2
		3 ×
1 -		
	©	2017 KrazyDad.com

1 - 3 × 3 × 12 ×

1nky #24

6 × 3 ×

7 +

Fill in the blank squares so that each row and each column contain all of the digits 1 thru 3.

The heavy lines indicate areas (called cages) that contain groups of numbers that can be combined (in any order) to produce the result shown in the cage, with the indicated math operation. For example, 12x means you can multiply the values together to produce 12.



Answers 1 to 9

Easy 3x3 Inkies by Krazydad, Volume 8, Book 30

Inky #1		
1	3	2
2	1	3
3	2	1

lnky #2		
3	1	2
2	3	1
1	2	3

Inky #3		
3	1	2
2	3	1
1	2	3

Inky #4		
1	2	3
2	3	1
3	1	2

1 1	3	2
2	1	3
3	2	1

2	3	1
1	2	3
3	1	2

Inky #7		
2	3	1
1	2	3
3	1	2

2 Inky #8	1	3
3	2	1
1	3	2

Inky #9		
1	3	2
2	1	3
3	2	1

Answers 10 to 18

Easy 3x3 Inkies by Krazydad, Volume 8, Book 30

IIIIX π I σ	Inky	/ #1	10
------------------------	------	------	----

2	3	1
3	1	2
1	2	3

Inky #11

2	3	1
1	2	3
3	1	2

Inky #12

1	3	2
3	2	1
2	1	3

Inky #13

3	2	1
2	1	3
1	3	2

3	1	2
1	2	3
2	3	1

2	1	3
3	2	1
1	3	2

Inky #16

2	3	1
3	1	2
1	2	3

Inkv #17

2	3	1
1	2	3
3	1	2

Inky #18

3	2	1
2	1	3
1	3	2

Answers 19 to 24

Easy 3x3 Inkies by Krazydad, Volume 8, Book 30

Inky #19

2	1	3
1	3	2
3	2	1

Inky:	#20
-------	-----

1	2	3
3	1	2
2	3	1

Inky #21

1	2	3
2	3	1
3	1	2

Inky #22

3	1	2
2	3	1
1	2	3

Inky #23

2	1	3
3	2	1
1	3	2

Inkv #24

2	1	3
3	2	1
1	3	2