| The state of the

IIIKy #2		
4 +	7 +	
	7 +	
	·	© 2017 KrazyDad.com


Inkv #2

Inky #3

8 +

1
5 +

© 2017 KrazyDad.com



Fill in the blank squares so that each row and each column contain all of the digits 1 thru 3.

The heavy lines surround areas (called cages) that contain groups of numbers that can be combined (in any order) to produce the result shown in the clue, either using addition (+) or subtraction (-) as shown in the clue. For example, 12+ means you can add the values together to produce 12.

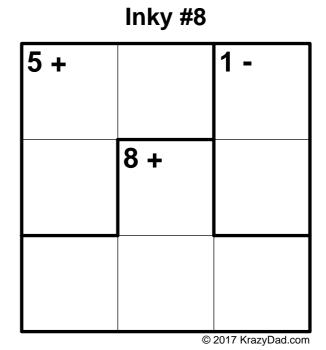


8 + 1 - 5 + © 2017 KrazyDad.com

IIIKY #0		
1 -	8 +	
	5 +	
	©	2017 KrazyDad.com

Inky #6

5 + 8 +
1 - © 2017 KrazyDad.com



Fill in the blank squares so that each row and each column contain all of the digits 1 thru 3.

The heavy lines surround areas (called cages) that contain groups of numbers that can be combined (in any order) to produce the result shown in the clue, either using addition (+) or subtraction (-) as shown in the clue. For example, 12+ means you can add the values together to produce 12.

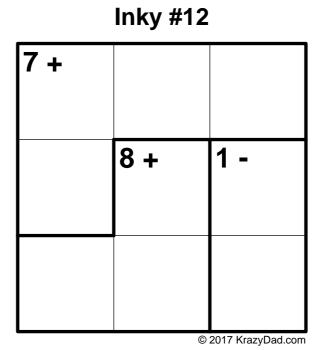


5 + 4 + 9 + 9 + © 2017 KrazyDad.com

IIIKY #10		
8 +	7 +	
'	l' '	
	1 -	
	©	2017 KrazyDad.com

Inky #10

1nky #11
4 + 1 - 7 + 4 +



Fill in the blank squares so that each row and each column contain all of the digits 1 thru 3.

© 2017 KrazyDad.com

The heavy lines surround areas (called cages) that contain groups of numbers that can be combined (in any order) to produce the result shown in the clue, either using addition (+) or subtraction (-) as shown in the clue. For example, 12+ means you can add the values together to produce 12.

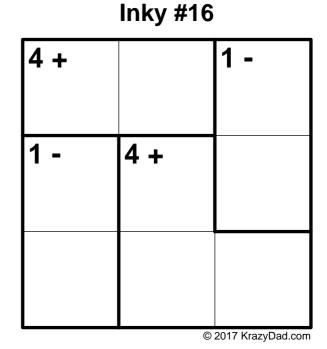


8 + 5 + 1 - © 2017 KrazyDad.com

IIIKy #14		
7 +		8 +
1 -		
	©	2017 KrazyDad.com

Inkv #14

8 + 1 - 7 + © 2017 KrazyDad.com



Fill in the blank squares so that each row and each column contain all of the digits 1 thru 3.

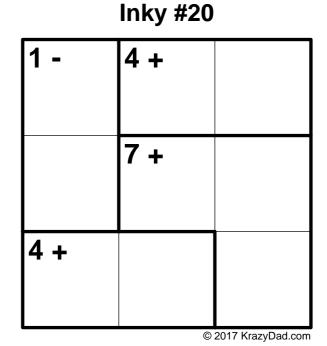
The heavy lines surround areas (called cages) that contain groups of numbers that can be combined (in any order) to produce the result shown in the clue, either using addition (+) or subtraction (-) as shown in the clue. For example, 12+ means you can add the values together to produce 12.



1 - (© 2017 KrazyDad.com

Inky #18		
8 +		1 -
	5 +	
	©	2017 KrazyDad.com

1 - 5 + © 2017 KrazyDad.com



Fill in the blank squares so that each row and each column contain all of the digits 1 thru 3.

The heavy lines surround areas (called cages) that contain groups of numbers that can be combined (in any order) to produce the result shown in the clue, either using addition (+) or subtraction (-) as shown in the clue. For example, 12+ means you can add the values together to produce 12.



1 - 4 + 4 + 5 + © 2017 KrazyDad.com

IIIKY #22		
4 +		7 +
7 +		
	©	2017 KrazyDad.com

Inky #22

1 - 4 + 7 + © 2017 KrazyDad.com

1 - 5 + 8 + © 2017 KrazyDad.com

Fill in the blank squares so that each row and each column contain all of the digits 1 thru 3.

The heavy lines surround areas (called cages) that contain groups of numbers that can be combined (in any order) to produce the result shown in the clue, either using addition (+) or subtraction (-) as shown in the clue. For example, 12+ means you can add the values together to produce 12.



Answers 1 to 9

Beginner 3x3 Inkies by Krazydad, Volume 8, Book 43

Inky #1		
1	2	3
2	3	1
3	1	2

1 1 1 1 1 1 1 1 1 1 1 1 1 1 1 1 1 1 1	2	3
3	1	2
2	3	1

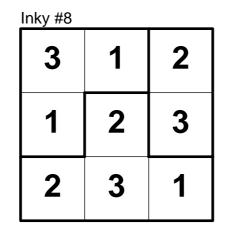
1 1	3	2
3	2	1
2	1	3

Inky #4		
1	3	2
3	2	1
2	1	3

1 1	3	2
2	1	3
3	2	1

Inky #6		
3	2	1
2	1	3
1	3	2

Inky #7		
1	3	2
2	1	3
3	2	1



Inky #9		
1	2	3
2	3	1
3	1	2

Answers 10 to 18

Beginner 3x3 Inkies by Krazydad, Volume 8, Book 43

Inky	#1	0
------	----	---

2	3	1
1	2	3
3	1	2

Inky #11

3	1	2
1	2	3
2	3	1

Inky #12

2	1	3
1	3	2
3	2	1

Inky #13

3	2	1
2	1	3
1	3	2

1	3	2
3	2	1
2	1	3

3	2	1
1	3	2
2	1	3

Inky #16

1	3	2
2	1	3
3	2	1

Inkv #17

3	1	2
1	2	3
2	3	1

Inky #18

1	2	3
3	1	2
2	3	1

Answers 19 to 24

Beginner 3x3 Inkies by Krazydad, Volume 8, Book 43

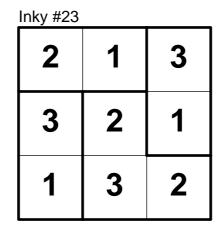
Inky #19		
1	2	3
3	1	2

3

Inky #20		
2	3	1
1	2	3
3	1	2

Inky #21		
2	3	1
1	2	3
3	1	2

1	3	2
3	2	1
2	1	3



1nky #24 2	1	3
3	2	1
1	3	2